BLUE ST R Power Systems Inc.

Diesel Product Line

208-4160 Volt

VD450-01 60 Hz / 1800 RPM

450 kWe Standby

Ratings

	208V	240V	480V	600V	4160 V
Phase	3	3	3	3	3
PF	0.8	0.8	0.8	0.8	0.8
Hz	60	60	60	60	60
Generator Model	572RSL6427	572RSL6427	572RSL6425	572RSS4270	573FSM4354
Connection	12 LEAD WYE	12 LEAD DELTA	12 LEAD WYE	4 LEAD WYE	6 LEAD WYE
kWe	450	450	450	450	450
AMPS	1563	1355	677	482	78
Temp Rise	130°C / 27°C	130°C / 27°C	130°C / 27°C	130°C / 27°C	130°C / 27°C

Standard Equipment

Engine

- ▶ Radiator Cooled Unit Mounted (55°C)
- ▶ Blower Fan & Fan Drive
- ► Starter & Alternator
- ▶ Oil Pump & Filter
- ▶ Oil Drain Extension w/Valve
- ▶ Governor Electronic Isochronous
- ▶ 24V Battery System & Cables
- ► Air Cleaner (Dry Single Stage)
- ▶ Flexible Fuel Connector
- ▶ EPA Certified Tier 3

Listing Certifications

- ▶ UL 2200 Listed*
- ▶ cUL Listed*
- ► CSA Certified*
- ▶ Seismic Certified to IBC 2018

*Through 600 VAC

Generator

- ► Brushless Single Bearing
- ► Automatic Voltage Regulator
- ▶ ± .25% Voltage Regulation
- ▶ 4 Pole, Rotating Field
- ▶ 130°C Standby Temperature Rise
- ▶ 100% of Rated Load One Step
- ▶ 5% Maximum Harmonic Content
- NEMA MG 1, IEEE and ANSI Standards Compliance for Temperature Rise

Additional

- ► Single Source Supplier
- ▶ Microprocessor Based Digital Control
- ▶ Interface Connection Box
- ▶ Control Panel Mounted in NEMA 12 Enclosure
- ▶ Base Structural Steel
- ▶ Main Line Circuit Breaker Mounted & Wired
- ▶ Critical Grade Silencer Mounted
- ▶ Battery Charger 24V 5 Amp
- ► Jacket Water Heater -20°F 5000W 240V w/Isolation Valves
- ▶ Vibration Isolation Mounts
- ► Radiator Duct Flange (OPU Only)
- ▶ 2YR / 2000HR Standby Warranty
- ▶ Standard Colors White / Gray

VD450-01 1 of 4

Diesel Product Line

450 kWe



Application Data

Engine			
Manufacturer:	Volvo Penta	Displacement - Cu. In. (lit):	984 (16.1)
Model:	TAD1650GE	Bore - in. (cm) x Stroke - in. (cm):	5.70 (14.4) x 6.5 (16.5)
Type:	4-Cycle	Compression Ratio:	16.5:1
Aspiration:	Turbo Charged, CAC	Rated RPM:	1800
Cylinder Arrangement:	6 Cylinder Inline	Max HP Stby (kWm):	677 (498)

Exhaust System	Standby
Gas Temp. (Stack): °F (°C)	946 (508)
Gas Volume at Stack Temp: CFM (m³/min)	3,214 (91.0)
Maximum Allowable Exhaust Restriction: in. H ₂ O (kPa)	40.2 (10.0)
Cooling System	
Ambient Capacity of Radiator: °F (°C)	131 (55.0)
Maximum Allowable Static Pressure on Rad. Exhaust: in. H₂O (kPa)	0.50 (0.12)
Water Pump Flow Rate: GPM (lit/min)	122 (461)
Heat Rejection to Coolant: BTUM (kW)	12,511 (219)
Heat Rejection to CAC: BTUM (kW)	7,109 (125)
Heat Radiated to Ambient: BTUM (kW)	4,803 (84.0)
Air Requirements	
Aspirating: CFM (m³/min)	1,271 (36.0)
Air Flow Required for Rad. Cooled Unit: CFM (m³/min)	22,473 (636)
Air Flow Required for Heat Exchanger/Rem. Rad. CFM (m³/min)	Consult Factory For Remote Cooled Applications
Fuel Consumption	
At 100% of Power Rating: gal/hr (lit/hr)	32.1 (121.5)
At 75% of Power Rating: gal/hr (lit/hr)	24.1 (91.2)
At 50% of Power Rating: gal/hr (lit/hr)	16.7 (63.2)
Fluids Capacity	
Total Oil System: gal (lit)	12.7 (48.0)
Engine Jacket Water Capacity: gal (lit)	8.70 (33.0)
System Coolant Capacity: gal (lit)	15.9 (60.0)

Deration Factors

Rated Power is available up to 3,280 ft (1,000 m) at ambient temperatures to 122°F (50°C). Consult factory for site conditions above these parameters.

VD450-01 2 of 4

Diesel Product Line

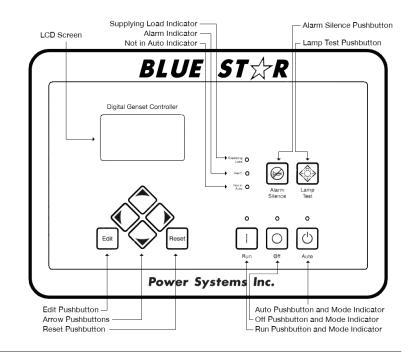
450 kWe



DGC-2020 Control Panel

Standard Features

- ▶ Digital Metering
- ▶ Engine Parameters
- ▶ Generator Protection Functions
- ▶ Engine Protection
- ► CAN Bus (J1939) ECU Communications
- ▶ Windows-Based Software
- ▶ Multilingual Capability
- ▶ Remote Communications to RDP-110 Remote Annunciator
- ▶ 16 Programmable Contact Inputs
- ▶ 15 Contact Outputs
- ▶ RS485 Communicator Interface
- ▶ UL Recognized, CSA Certified, CE Approved
- ▶ Event Recording
- ▶ IP 54 Front Panel Rating with Integrated Gasket
- ▶ NFPA 110 Level 1 Compatible



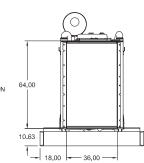
Weights / Dimensions / Sound Data

	LxWxH	Weight lbs
OPU	140 x 72 x 93 in	9,200
Level 1	180 x 72 x 103 in	10,850
Level 2	180 x 72 x 103 in	10,950
Level 3	225 x 72 x 103 in	11,350

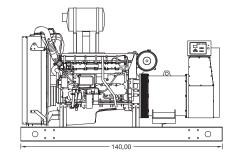
Please allow 6-12 inches for height of exhaust stack.

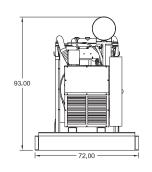
	 	2.00	2.63
	• •		APPROX. BREAKER LOCATION
32.46 FUEL STI AREA 10	ļ - —	39.28 ——	ł

- 23.94 - |



	No Load	Full Load
OPU	90 dBA	93 dBA
Level 1	85 dBA	88 dBA
Level 2	81 dBA	83 dBA
Level 3	73 dBA	75 dBA





Drawings based on standard open power 480 volt standby generator. Lengths may vary with other voltages. Subject to change without notice. Sound data as measured at 23 feet (7 meters) in accordance with ISO 8528-10 at standby rating.

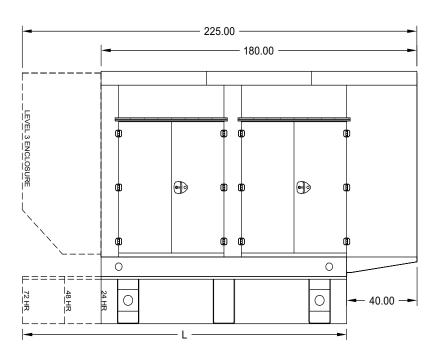
VD450-01 3 of 4

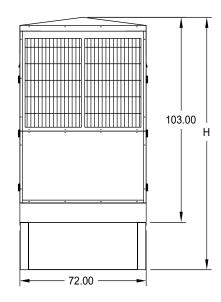
Diesel Product Line

450 kWe



Enclosures & Fuel Tanks





All enclosure models are 200 MPH wind rating certified in accordance with IBC2018 and ASCE/SEI 7-16 standards.

Level 2 & 3 enclosures include sound attenuation foam.

Level 3 enclosure includes frontal sound & exhaust hood.

*Enclosure height does not include exhaust stack.

Distributed By:

	24 Hour 900 Gallon	48 Hour 1800 Gallon	72 Hour 2700 Gallon
L	140.00	216.00	330.00
Н	135.00	139.00	139.00

All specification sheet dimensions are represented in inches.

All enclosures and fuel tanks are based on the standard standby unit configuration. Any deviation can change dimensions. Materials and specifications subject to change without notice.



Blue Star Power Systems, Inc.

2250 Carlson Drive

North Mankato, Minnesota 56003

Phone + 1 507 345 1776 bluestarps.com

quote.bluestarps.com

sales@bluestarps.com

VD450-01 4 of 4